

# **City of Newcastle: Strategy & Innovation Advisory Committee**

### **Economic briefing**

**Prepared for the City of Newcastle** 

February 2023





### **Contents**

)1	Population developments	3
)2	Economic activity	10
)3	Labour market developments	13
)4	Housing market activity	17

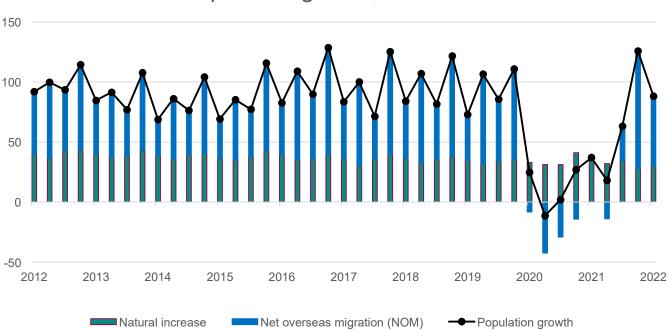


©2023 KPMG, an Australian partnership and a member firm of the KPMG global organisation of independent member firms affiliated with KPMG International Limited, a private English company limited by guarantee. All rights reserved. The KPMG name and logo are trademarks used under license by the independent member firms of the KPMG global organisation. Document Classification: KPMG Highly Confidential

# 01 Population developments

### **National Population**

Overseas migration has continued to recover, with 58,000 net inflows in the June 2022 quarter. Similar to pre-COVID, Overseas migration has again been the largest contributor to population growth.



Population growth, Australia

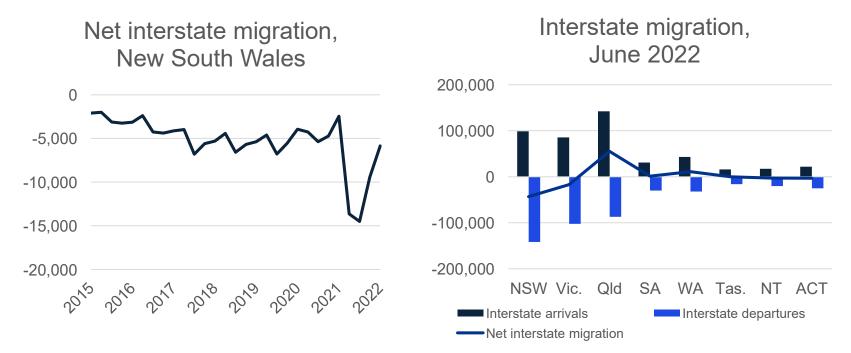


©2023 KPMG, an Australian partnership and a member firm of the KPMG global organisation of independent member firms affiliated with KPMG International Limited, a private English company limited by guarantee. All rights reserved. The KPMG name and logo are trademarks used under license by the independent member firms of the KPMG global organisation. Document Classification: KPMG Highly Confidential

### **Recent Population Trends**

New South Wales saw an increase in annual population growth to June 2022, driven by the continued recovery in overseas migration. However, growth remains below rates pre-COVID.

Interstate moves have also come back down towards pre-COVID levels, with NSW continuing to track back to more normal levels of net interstate outflows.



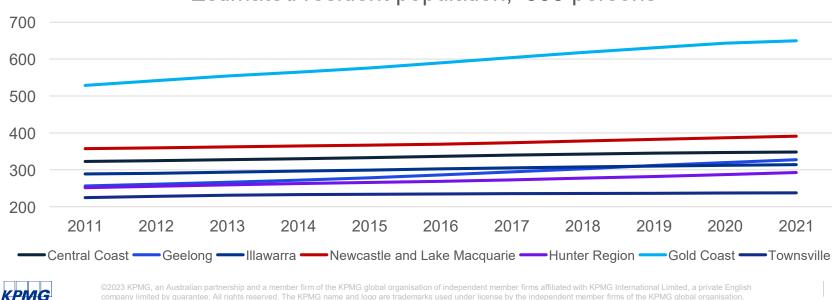


©2023 KPMG, an Australian partnership and a member firm of the KPMG global organisation of independent member firms affiliated with KPMG International Limited, a private English company limited by guarantee. All rights reserved. The KPMG name and logo are trademarks used under license by the independent member firms of the KPMG global organisation. Document Classification: KPMG Highly Confidential

### **Comparison with Gateway Cities**

Newcastle and Lake Macquarie has the second largest population amongst these gateway cities and has grown over 1% in each of the last two years. The adjoining Hunter region has also seen strong population growth over this period (around 2% annually). In contrast, NSW as a whole saw a fall in population in 2021 of 0.5%.

In other gateway regions, Geelong continues to be a strong growing city, averaging 2.5% growth in each of the last two years. The Gold Coast has also seen strong historic growth, but this dropped back to 1% in 2021.



Estimated resident population, '000 persons

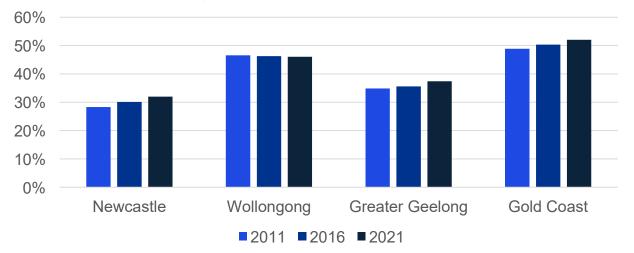
©2023 KPMG, an Australian partnership and a member firm of the KPMG global organisation of independent member firms affiliated with KPMG International Limited, a private English

### **Population Features - migrants**

Newcastle's migrant population has been growing, with population born overseas increasing from 9% to 17% since 2011.

The proportion of Newcastle residents with one parent who was born overseas is also growing, and at a faster rate than the other gateway cities. Almost one-third of Newcastle residents have at least one parent born overseas.

Proportion of residents with at least one parent born overseas



### **169,000**

People in Newcastle LGA (2021), 20% growth in population since 2001

### **391,000**

People in Newcastle and Lake Macquarie region (2021), 4.8% of NSW total

**3U%** of Newcastle's population

has at least one parent who was born overseas

of Newcastle's population were born overseas

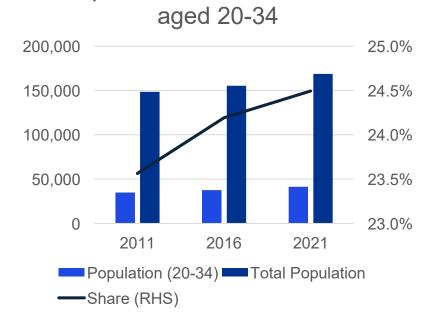


©2023 KPMG, an Australian partnership and a member firm of the KPMG global organisation of independent member firms affiliated with KPMG International Limited, a private English company limited by guarantee. All rights reserved. The KPMG name and logo are trademarks used under license by the independent member firms of the KPMG global organisation. Document Classification: KPMG Highly Confidential

### **Population Features - age**

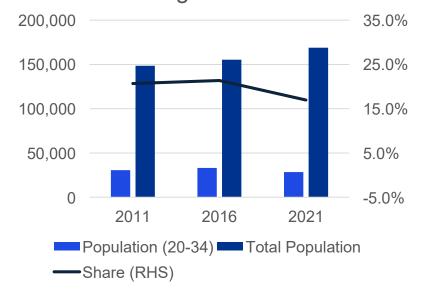
The share of residents in Newcastle in the younger (20-34 year old) age group is growing as a proportion of the total population.

Population share of residents



In contrast, the 65+ age group is now lower as a proportion of the total population than in 2011 and 2016.

### Population share of residents aged 65+



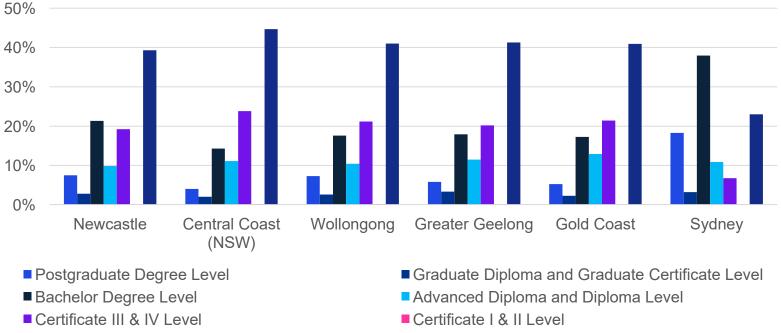


©2023 KPMG, an Australian partnership and a member firm of the KPMG global organisation of independent member firms affiliated with KPMG International Limited, a private English company limited by guarantee. All rights reserved. The KPMG name and logo are trademarks used under license by the independent member firms of the KPMG global organisation. Document Classification: KPMG Highly Confidential

### **Population Features – educational attainment**

In comparison to the other Gateway regions, Newcastle has comparable or higher levels of residents with higher education levels (Postgraduate and Bachelor degrees).

Highest level of Educational Attainment, by LGA, Census 2021



Secondary Education

KPMG

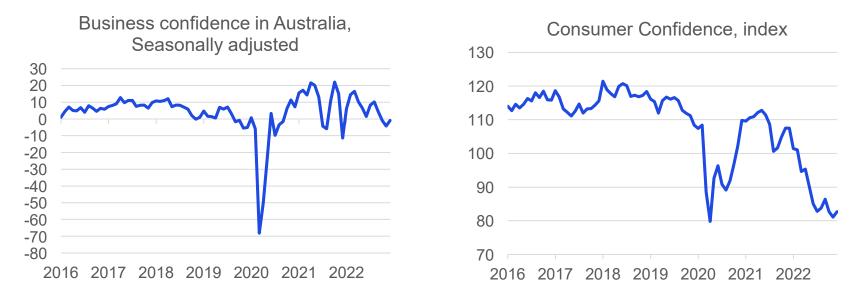


# 02 Economic activity

### **Business vs consumer confidence**

Business and consumer confidence are both economic indicators that seek to measure the level of optimism that businesses and consumers have in an economy. Businesses drive investment and employment while consumers drive consumer spending.

Looking at the most recent movements, business confidence rose in December 2022 after a period of decline. Consumer confidence has continued to fall since the mid 2021, with higher inflation and rising interest rises. The latest rate rise will likely to continue to dampen consumer spending.





©2023 KPMG, an Australian partnership and a member firm of the KPMG global organisation of independent member firms affiliated with KPMG International Limited, a private English company limited by guarantee. All rights reserved. The KPMG name and logo are trademarks used under license by the independent member firms of the KPMG global organisation. Document Classification: KPMG Highly Confidential

### **Commodities - Coal**

The coal price has risen significantly since January 2020, before dropping modestly in January 2023. China's reopening will increase demand for global coal, but a milder winter in Europe is helping temper this. With the stronger AUD alongside the RBA interest rate rises, there is still the potential for some upside in Coal prices going forward.

Renewable energy transition could reduce demand for coal in the long run. This is both a challenge and an opportunity for the region.



A Hunter renewable energy precinct could generate over \$28 billion in private investment, add 34,000 new jobs and annual revenue of \$11 billion by 2032 to the Hunter economy

ACIL-Allen modelling commissioned by Beyond Zero Emissions (BZE) and World Wildlife Fund (WWF).

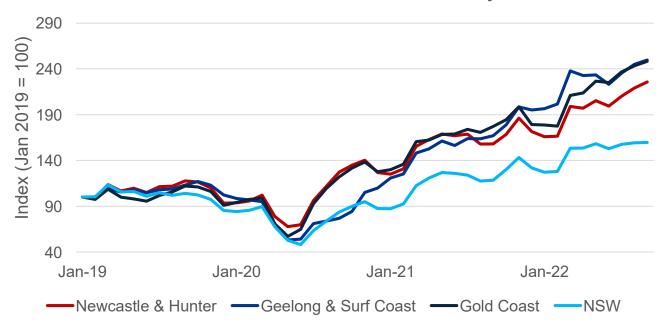


©2023 KPMG, an Australian partnership and a member firm of the KPMG global organisation of independent member firms affiliated with KPMG International Limited, a private English company limited by guarantee. All rights reserved. The KPMG name and logo are trademarks used under license by the independent member firms of the KPMG global organisation. Document Classification: KPMG Highly Confidential

# 03 Labour market developments

### Job ads/vacancies

Job advertisements have grown strongly across NSW, with the vacancies in the gateway regions growing faster then the NSW average. Newcastle vacancies increased following the removal of Covid-19 related restrictions, with similar trends in other gateway cities like Geelong and the Gold Coast.



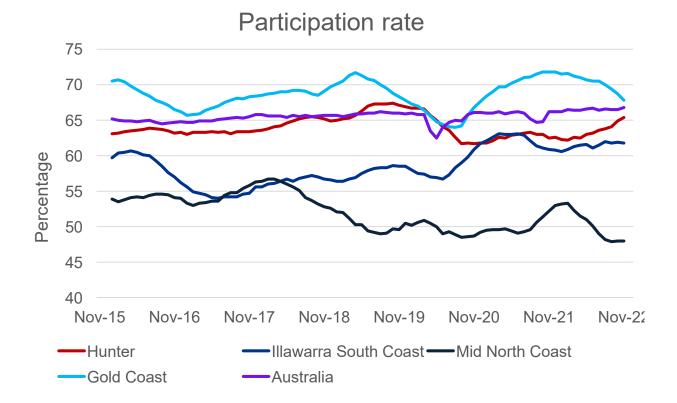
Job advertisements, Internet Vacancy Index



©2023 KPMG, an Australian partnership and a member firm of the KPMG global organisation of independent member firms affiliated with KPMG International Limited, a private English company limited by guarantee. All rights reserved. The KPMG name and logo are trademarks used under license by the independent member firms of the KPMG global organisation. Document Classification: KPMG Highly Confidential

### Labour market participation

The labour market remains tight, with robust employment growth taking the Australian participation rate to record highs.



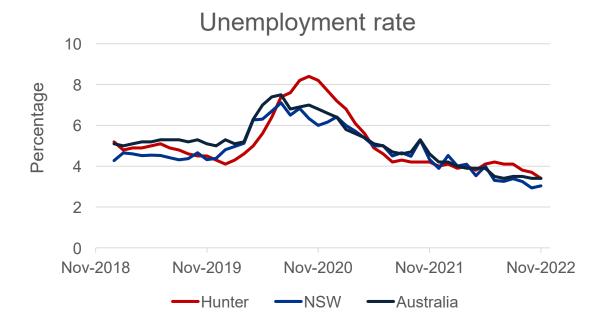


©2023 KPMG, an Australian partnership and a member firm of the KPMG global organisation of independent member firms affiliated with KPMG International Limited, a private English company limited by guarantee. All rights reserved. The KPMG name and logo are trademarks used under license by the independent member firms of the KPMG global organisation. Document Classification: KPMG Highly Confidential

### Unemployment

With strong demand for labour, despite high levels of labour market participation, unemployment rates are still low and well below pre-Covid levels. Specifically, the Hunter unemployment rate has dropped from 5.2% in January 2019 to 3.4%, equal to national rate but higher than New South Wales (3.0%).

There are now roughly as many job vacancies as unemployed people in Australia, and overall the data suggests the economy has reached full employment.





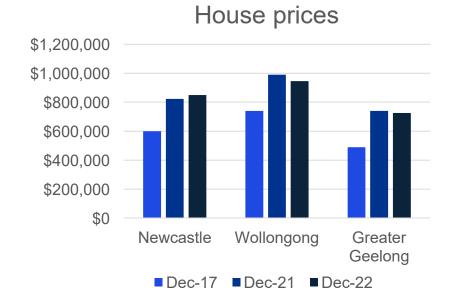
©2023 KPMG, an Australian partnership and a member firm of the KPMG global organisation of independent member firms affiliated with KPMG International Limited, a private English company limited by guarantee. All rights reserved. The KPMG name and logo are trademarks used under license by the independent member firms of the KPMG global organisation. Document Classification: KPMG Highly Confidential

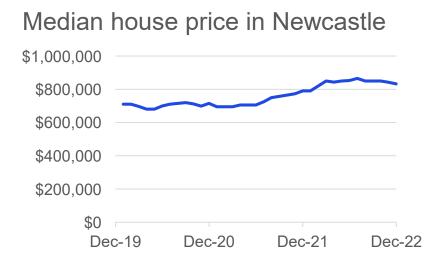
# 04 Housing market activity

### Housing market activity

Housing prices across Australia are now going through a correction, but remain well above pre-COVID levels. Similarly, dwelling approvals (an indicator of supply) are now falling but still remain above pre-COVID levels.

The RBA lifted the cash rate to 3.35% over ninth consecutive months to combat high inflation in the economy. This will put further pressure on housing prices.





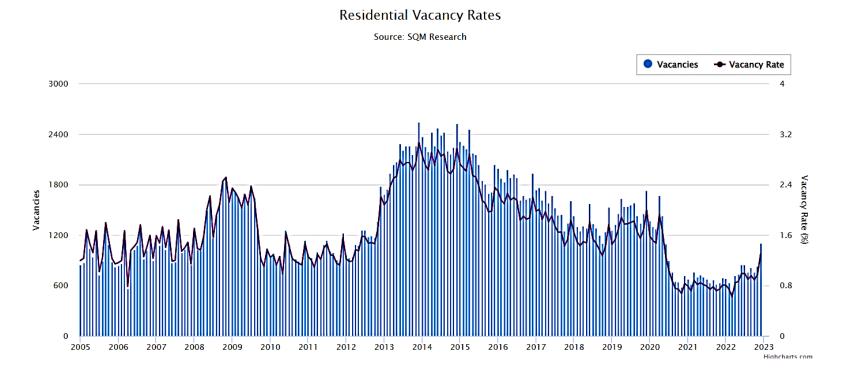


©2023 KPMG, an Australian partnership and a member firm of the KPMG global organisation of independent member firms affiliated with KPMG International Limited, a private English company limited by guarantee. All rights reserved. The KPMG name and logo are trademarks used under license by the independent member firms of the KPMG global organisation. Document Classification: KPMG Highly Confidential

### **Rental vacancy rate**

KPMG

Rental markets remain very tight; net inflows to the region have eased, but the stock of demand is still outstripping supply. Long term solution is additional housing, in the short term we could see people living in bigger households (e.g. more sharers per house) and/or moving further out to find affordable accommodation



©2023 KPMG, an Australian partnership and a member firm of the KPMG global organisation of independent member firms affiliated with KPMG International Limited, a private English



# Thank you



### KPMG.com.au



©2023 KPMG, an Australian partnership and a member firm of the KPMG global organisation of independent member firms affiliated with KPMG International Limited, a private English company limited by guarantee. All rights reserved.

The KPMG name and logo are trademarks used under license by the independent member firms of the KPMG global organisation.

The information contained in this document is of a general nature and is not intended to address the objectives, financial situation or needs of any particular individual or entity. It is provided for information purposes only and does not constitute, nor should it be regarded in any manner whatsoever, as advice and is not intended to influence a person in making a decision, including, if applicable, in relation to any financial product or an interest in a financial product. Although we endeavour to provide accurate and timely information, there can be no guarantee that such information is accurate as of the date it is received or that it will continue to be accurate in the future. No one should act on such information without appropriate professional advice after a thorough examination of the particular situation.

To the extent permissible by law, KPMG and its associated entities shall not be liable for any errors, omissions, defects or misrepresentations in the information or for any loss or damage suffered by persons who use or rely on such information (including for reasons of negligence, negligent misstatement or otherwise).

Liability limited by a scheme approved under Professional Standards Legislation.

Document Classification: KPMG Highly Confidential